

VH10

VC80

VC80x

VC70

VEHICLE-MOUNTED COMPUTERS

Accessories Guide



VC80 Windows 7/10



VH10 Windows CE



VC70 Windows CE



VC80x Android






ACCESSORIES GUIDE

The Zebra Technologies portfolio of accessories extends the capabilities of your VH10, VC80, VC80x or VC70, and enables you to lower the cost of ownership of your Zebra mobile computer.

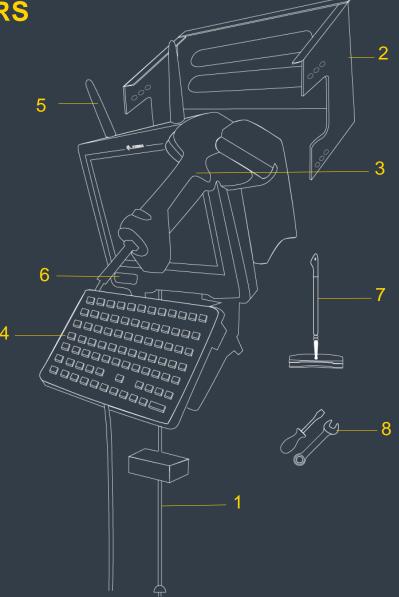
This simple step-by-step guide is designed to assist you with the selection of your accessories based on your needs and use of the computers.





VEHICLE-MOUNTED COMPUTERS INSTALL ILLUSTRATION

STEP	ACCESSORY	SLIDE
1	Power Supplies & Cables	6-14
2	Mounts	15-19
3	Scanners	20-22
4	Keyboards	23-25
5	Antennas	26-28
6	Voice	29-30
7	Miscellaneous	31-32
8	Service Parts	33-34

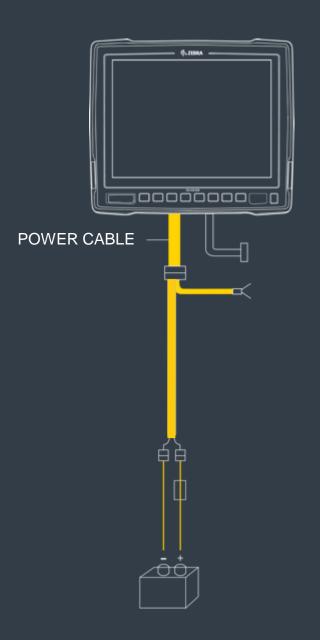




STEP 1: POWER SUPPLIES AND CABLES (♥)

CHOOSE FROM MULTIPLE INSTALLATION CASES:

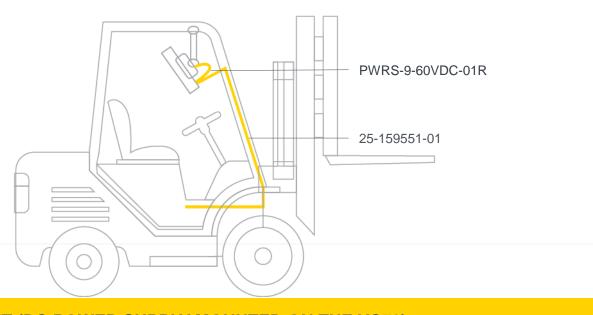
- PLUG INTO AN AC WALL OUTLET
 - VH10, VC70, VC80, VC80x
 SLIDE 6
- PLUG INTO THE VEHICLE'S DC POWER
 - <u>vc70</u> SLIDE 7-9
 - VH10, VC80, VC80x ———— SLIDE 10-14







		20044 00 0010		VH10	VC70	VC80x
POWERED BY PLUGGING INTO AN AC WALL OUTLET						
	0	AC POWER CABLE US AC line cord, 7.5 feet long, grounded, three wire for the AC powers BGA12V108W0WW. Associated Countries: United States.	ID: 23844-00-00R supplies PS1450 and PWR-	•	•	•
	-	AC POWER SUPPLY for VC70 Order country specific 3 wire grounded AC line cord separately.	ID: PWR-BGA12V108W0WW		•	
		DC POWER SUPPLY ADAPTER CABLE for VC70 6.5', required when the PWR-BGA12V108W0WW is used.	ID : CBL-DC-389A1-01		•	
	No.	AC POWER SUPPLY for VH10, VC80, VC80x 100/240 VAC Power Supply, 12V, 6A, order AC cable separate	ID : PS1450	•		•
		AC POWER SUPPLY for VC80 and VC80x 100/240 VAC Power Supply, 24V, 6.5A, order AC cable separate	ID : PS000145A01			•



VEHICLE MOUNT (DC POWER SUPPLY MOUNTED ON THE VC70)

Buy both



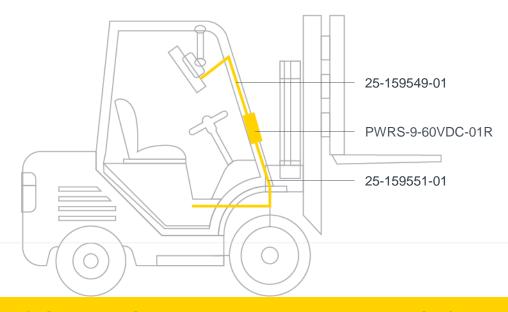
DC POWER SUPPLY | ID: PWRS-9-60VDC-01R

External DC Power supply, VC70, 9-60VDC Requires 25-159551-01 fused DC power cable to vehicle battery

0

DC POWER CABLE | **ID**: 25-159551-01

Cable, external 9-60V DC power supply to vehicle battery, 10', includes fuse, VC70. Required for the PWRS-9-60VDC-R



VEHICLE MOUNT (DC POWER SUPPLY NOT MOUNTED ON THE VC70)



EXTENSION CABLE | ID: 25-159549-01

Cable, external power supply to VC70 extender. 6.5', VC70. Required when the PWRS-9-60VDC-01R is not mounted on the back of the VC70.



DC POWER SUPPLY | ID: PWRS-9-60VDC-01R

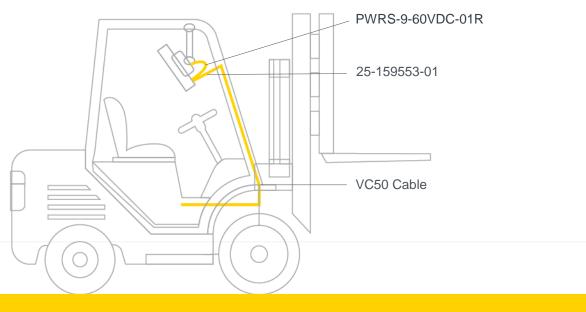
External DC Power supply, VC70, 9-60VDC Requires 25-159551-01 fused DC power cable to vehicle battery



DC POWER CABLE | **ID**: 25-159551-01

Cable, external 9-60V DC power supply to vehicle battery, 10', includes fuse, VC70. Required for the PWRS-9-60VDC-R

Buy all of these



VEHICLE MOUNT (WHEN REPLACING THE VC50 AND REUSING THE VC50 DC POWER CABLE)

Buy both

9



DC POWER SUPPLY

| **ID**: PWRS-9-60VDC-01R

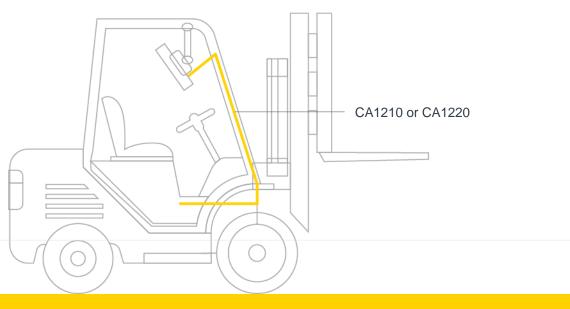
External DC Power supply, VC70, 9-60VDC Requires 25-159551-01 fused DC power cable to vehicle battery



POWER ADAPTER CABLE | ID: 25-159553-01

Cable, external power supply to existing VC5090 power cable (25-71919-03R or 25-71919-04R), includes fuses, 2', VC70





VEHICLE MOUNT (POWER SUPPLY IS INSIDE THE COMPUTER)

Pick one



DC POWER CABLE | ID: CA1210

Power Extension Cable, DC, 6', waterproof



DC POWER CABLE | ID: CA1220

Power Extension Cable DC, 6', waterproof - Includes Screen Blanking feature





VEHICLE MOUNT (WHEN REPLACING VC50 AND REUSING THE VC50 DC POWER CABLE)



POWER ADAPTER CABLE | ID: CB000417A01

DC Power Adapter to VC50



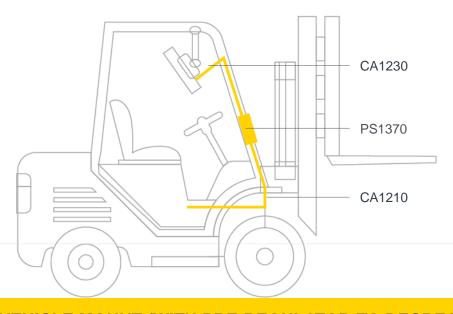


VEHICLE MOUNT (WHEN REPLACING VC70 AND REUSING THE VC70 DC POWER CABLE)



POWER ADAPTER CABLE | ID: CB000416A01

DC Power Adapter to VC70



VEHICLE MOUNT (WITH PRE-REGULATOR TO DECREASE VOLTAGE - FOR TRUCKS WITH BATTERIES GREATER THAN 48V)



DC POWER CABLE | ID: CA1230

DC Power Adapter to VC70



PRE-REGULATOR | ID: PS1370

Pre-Regulator, 24 - 90 VDC in, 15 VDC out, 90 W

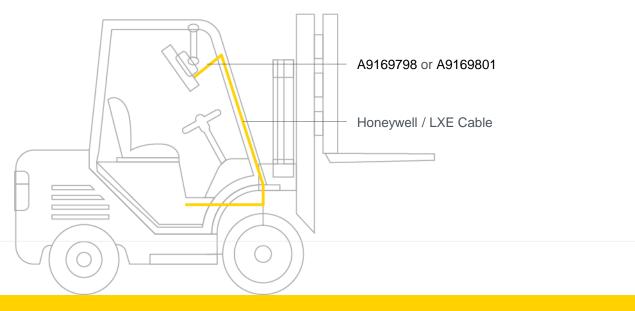


DC POWER CABLE | ID: CA1210

Power Extension Cable, DC, 6', waterproof

Buy all three





VEHICLE MOUNT (WHEN REPLACING A HONEYWELL/LXE VC AND REUSING THE DC POWER CABLE)



POWER ADAPTER CABLE | ID: A9169798

Adapter CPC to LXE/Honeywell VX8, VX9, VM1, VM2 AND VM3 DC Power Extension Cable



POWER AND SCREEN BLANKING ADAPTER CABLE | ID: A9169801

Adapter CPC and serial to LXE VX8 and VX9 DC Power Extension and Screen Blanking Cable



STEP 2: MOUNTS (1)

YOUR MOUNTING OPTIONS DEPEND ON YOUR COMPUTER.

FOR VH10, VC80, VC80x CHOOSE BETWEEN THE FOLLOWING:

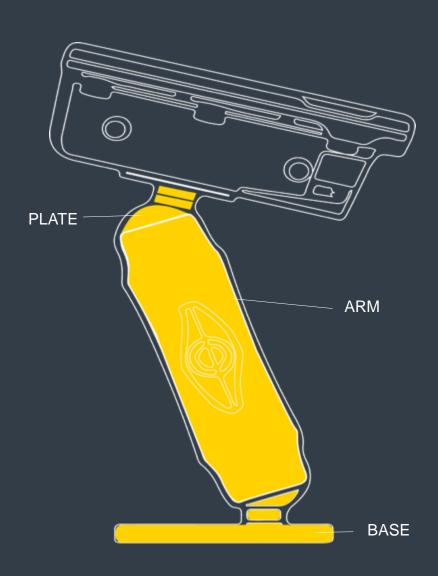
---- SLIDES 16 LOWING: AND 17

- RAM MOUNT
- QUICK-RELEASE MOUNT
- ADAPTER BRACKET FOR 82XX MOUNTS
- ADAPTER BRACKETS FOR LEGACY VCs

FOR THE VC70, CHOOSE ONE: — SLIDE 18

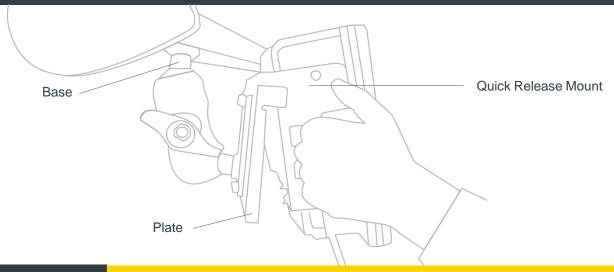
- RAM MOUNT
- U MOUNT
- ADAPTER BRACKET FOR VC50 MOUNT

YOU CAN ALSO SELECT A RAM FIXED ———— SLIDE 19 MOUNT BASED ON YOUR VEHICLE THAT WORKS WITH THE VH10, VC70, VC80 AND VC80x.









FOR VH10, VC80, VC80x

DO YOU NEED A RAM MOUNT, A QUICK RELEASE MOUNT, OR ADAPTERS TO OLD 82XX MOUNTS?



QUICK RELEASE MOUNT | ID: MT4200

Quick release mount. Attaches to the side of the computer and includes Mounting Plate (MT4205) that attaches to forklift.



PLATE I ID: MT4205

Mounting plate for MT4200, Quick Release Mount, needed if you have one computer for multiple trucks



ADAPTER BRACKET | **ID**: MT4210

Adapter bracket kit for the older 82XX mounts



PLATE | ID: MT3501

VESA plate (for 4" or 12" RAM arm), Can also be attached to Quick Release Mount Plate (MT4205)



BASE | **ID**: MT4510

RAM 2"x3" rectangular base with 2.25" rubber ball. Can be attached directly to VH10, VC80 and VC80x









FOR VH10, VC80, VC80x

DO YOU REPLACE A LEGACY ZEBRA OR HONEYWELL/LXE VC?



ADAPTER FOR VC50 U-MOUNT

| ID: MNT-VC80-ADPA1-1

The adapter brackets for the VC50 U-Mount can be used to replace a VC50 by a VH10, VC80 or a VC80x and reuse the existing U-Mount.



U-MOUNT, WITH VC70 U-MOUNT HOLE PATTERN | ID: KT-U-MOUNT-VC80-R

The VC80 Series U-Mount is smaller than the one for the VC50 and has several mounting holes which allow drop-in replacements of VC70, and DLoG U-Mounts. It provides step less tilting of the VC and comes with the VC50 adapters.



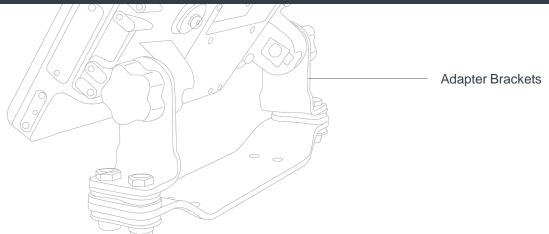
ADAPTER FOR HONEYWELL U-MOUNT

ID: MNT-VC80-ADPB1-1

The adapter brackets for the Honeywell U-Mount can be used to replace a Honeywell/LXE VC by a VH10, VC80 or a VC80x and reuse the existing U-Mount (Honeywell part number VM1010BRKTKIT).







FOR THE VC70

DO YOU NEED A RAM MOUNT, AN U MOUNT, OR ADAPTER BRACKETS TO THE VC50 U MOUNT?



RAM MOUNT | ID: RAM-D-2461U-MOTO7

RAM bridge with RAM-D-2461U RAM MOUNT, D (2.25"") size ball with screws. Including screws to mount the PWRS-9-60VDC-01R External DC Power Supply. Used when replacing equipment already mounted with RAM mounts



RAM MOUNT | ID: RAM-D-2461U-MOTO7B

RAM-D-2461U RAM MOUNT, D (2.25") size ball with screws. Used when the PWRS-9-60VDC-01R External DC Power Supply has to be mounted away or when AC power supply is used. Used when replacing equipment already mounted with RAM mounts



U MOUNT | **ID**: KT-U-MOUNT-VC70-R

U mount, VC70, with mounting hardware



ADAPTER BRACKET | ID: KT-VC50ARM3-VC70-R

2 mount adapter arms for VC50 bracket, 3.5", with bolts



ADAPTER BRACKET | ID: KT-VC50ARM7-VC70-R

2 mount adapter arms for VC50 bracket, 7", with bolts





VH10, VC70, VC80, VC80x

DEPENDING ON THE VEHICLE, BELOW ARE THE RAM FIXED MOUNTING OPTIONS TO THE COMPUTER AND/OR THE VEHICLE.



ARM | **ID**: MT4301

RAM mount, 4" arm



ARM | **ID**: MT4302

RAM mount, 12" arm



PLATE | ID: MT3501

VESA plate (for 4" or 12" RAM arm), Can also be attached to Quick Release Mount Plate (MT4205)



PLATE | ID: MT3502

Round plate (for 4" or 12" RAM arm), Uses smaller footprint than MT3501 VESA Plate



BASE | **ID**: MT3505

Clamp base (for 4" or 12" RAM arm), 2" max. width



BASE | **ID**: MT3507

Clamp base (for 4" or 12" RAM arm), 3" max. width



BASE | **ID**: MT3509

Rail base (for 4" or 12" RAM arm), 1-1/4" to 1-7/8"



BASE | **ID**: MT3510

Rail base (for 4" or 12" RAM arm), 2" to 2 1/2"



BASE | **ID**: MT4510

RAM 2"x3" rectangular base with 2.25" rubber ball



STEP 3: SCANNERS (F)



WHEN SHOPPING FOR SCANNER CABLES, CHOOSE BETWEEN COILED OR STRAIGHT FOR YOUR SCANNER AND BETWEEN A RS232 OR USB PLUG.

SCANNER CABLES FOR **DS36XX**

SLIDE 21

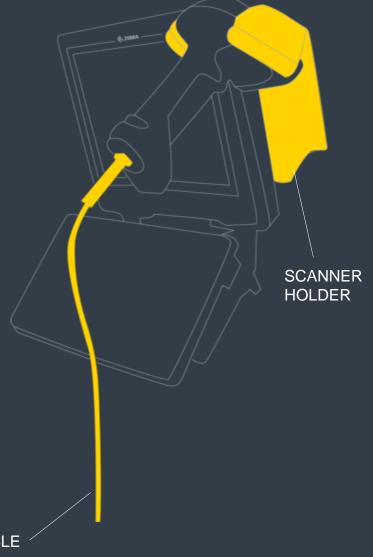
SCANNER CABLES FOR LS/DS 34XX/35XX

SLIDE 22

SCANNER HOLDERS INCLUDE

SLIDE 23

- UNIVERSAL OPTIONS
- SOLUTIONS FOR LS34X8ER AND LS35X8ER



SCANNER CABLE

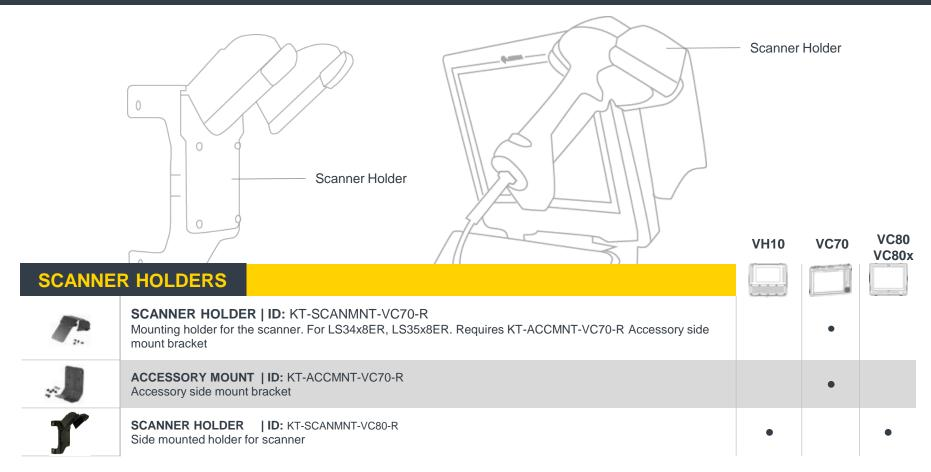




		VH10	VC70	VC80 VC80x
DS36XX	SCANNER CABLES			
	RS232 ID: CBA-RF3-C09ZAR Cable - RS232: DB9 Female Connector, 9ft. (2.8m) Coiled, Power Pin 9, TxD on 2, True Converter, -30C		•	
	SHIELDED USB ID: CBA-UF2-C12ZAR Cable - Shielded USB: Series A Locking Connector for VC70, 12', Coiled, -30C		•	
	RS232 ID: CBA-R71-C09ZAR Cable - RS232: DB9 Female Connector, 9ft (2.8m) Coiled, Power Pin 9	•		•
	RS232 ID: CBA-RF2-C09ZAR Cable - RS232: DB9 Female Connector, 9ft (2.8m) Coiled, Power Pin 9, -30C	•		•
0	SHIELDED USB ID: CBA-U46-S07ZAR Cable - Shielded USB: Series A Connector, 7ft. (2m), Straight, BC 1.2	•		•
	SHIELDED USB ID: CBA-U47-S15ZAR Cable - Shielded USB: Series A Connector, 15ft. (4.6m), Straight, BC 1.2	•		•
	SHIELDED USB ID: CBA-UF1-S07ZAR Cable - Shielded USB: Series A Connector, 7ft. (2m), Straight, BC 1.2, -30C	•		•
LS/DS 34	XX/35XX SCANNER CABLES			
	SHIELDED USB ID: 25-159548-01 Cable - Shielded USB: Series A Locking Connector for VC70, 12', Coiled, -30C		•	
	RS232 ID: CBA-R46-C09ZBR Cable - RS232: DB9 Female Connector, 9ft. (2.8m) Coiled, Power Pin 9, TxD on 2, True Converter		•	
	RS232 ID: CBA-R49-C09ZAR Cable - RS232: DB9 Female Connector, 9ft. (2.8m) Coiled, Power Pin 9, TxD on 2, True Converter, Low Temp -30C		•	
	RS232 ID: CBA-R37-C09ZAR Cable - RS232: DB9 Female Connector, 9ft (2.8m) Coiled, Power Pin 9	•		•
	USB ID: CBA-U09-C15ZAR Cable - USB: Series A Connector, 15ft. (4.6m) Coiled	•		•
	SHIELDED USB ID: CBA-U01-S07ZAR Cable - Shielded USB: Series A Connector, 7ft. (2m), Straight, BC 1.2	•		•
	SHIELDED USB ID: CBA-U10-S15ZAR Cable - Shielded USB: Series A Connector, 15ft. (4.6m), Straight, BC 1.2	•		•










STEP 4: KEYBOARDS

WHILE THE VH10 HAS A BUILT-IN KEYBOARD, THE VC70, VC80 AND VC80x GIVE YOU MULTIPLE OPTIONS.

VC80 and VC80x KEYBOARDS — SLIDE 24

VC70 KEYBOARDS — SLIDE 25



KEYBOARD





VC80 VC80x

KEYBOARDS, CABLES AND MOUNTING OPTIONS



KEYBOARD | ID: KYBD-AZ-VC-01

VC USB Keyboard AZERTY



KEYBOARD | ID: KYBD-QW-VC80-S-1

USB Keyboard QWERTY with 22 cm cable for VC80/VC80x



KEYBOARD | ID: KYBD-QW-VC80-L-1

USB Keyboard QWERTY with 300 cm cable for VC80/VC80x



KEYBOARD CABLE | ID: CBL-VC80-KBUS1-01 22 cm VC80 Series USB cable for heated Keyboard



KEYBOARD CABLE | ID: CBL-VC80-KBUS2-01 300 cm VC80 Series USB cable for heated Keyboard



KEYBOARD | ID: KYBD-NU-VC70-03R

USB Keyboard QWERTY with 300 cm y-cable for VC70 Freezer



KEYBOARD TRAY | ID: KT-KYBDTRAY-VC80-R

QWERTY/AZERTY Keyboard mounting tray. Includes tilting arms, knobs and screws.



KEYBOARD SIDE MOUNT BRACKET | ID: KYBD-NU-VC80-03R

Function/Numeric keypad side mount bracket





KEYBOARDS, CABLES AND MOUNTING OPTIONS



KEYBOARD | ID: KYBD-AZ-VC-01

VC USB Keyboard AZERTY



KEYBOARD | ID: KYBD-QW-VC70-S-1

USB Keyboard QWERTY with 18 cm cable for VC70



KEYBOARD | ID: KYBD-QW-VC70-L-1

USB Keyboard QWERTY with 300 cm cable for VC70



KEYBOARD | ID: KYBD-QW-VC70F-S-1

USB Keyboard QWERTY with 37 cm y-cable for VC70 Freezer



KEYBOARD | ID: KYBD-QW-VC70F-L-1

USB Keyboard QWERTY with 300 cm y-cable for VC70 Freezer



KEYBOARD CABLE | ID: CBL-VC70-KBUS1-01

18 cm VC70 USB cable for heated Keyboard



KEYBOARD CABLE | ID: CBL-VC70-KBUS2-01 300 cm VC70 USB cable for heated Keyboard



KEYBOARD CABLE | ID: CBL-VC70-KBUS4-01

37 cm VC70 USB & RS232 Y-cable for heated Keyboard



KEYBOARD CABLE | ID: CBL-VC70-KBUS4-01

300 cm VC70 USB & RS232 Y-cable for heated Keyboard



KEYBOARD | ID: KYBD-NU-VC70-03R

USB Keyboard QWERTY with 300 cm y-cable for VC70 Freezer



KEYBOARD TRAY | ID: KT-KYBDTRAY-VC70-3

QWERTY/AZERTY Keyboard mounting tray. Includes tilting arms, knobs and screws.



KEYBOARD SIDE MOUNT BRACKET | ID: KT-KYBDMNT-VC70-R

Function/Numeric keypad side mount bracket

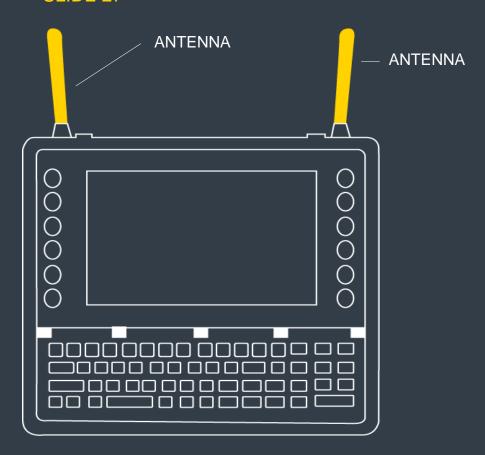


STEP 5: ANTENNAS (\$\overline{\pi}\$)

YOUR OPTIONS OF ANTENNAS ARE WIDE: —— SLIDE 27

- WIFI VH10, VC70, VC80, VC80x
- NARROWBAND VH10 ONLY
- GPS VC80 ONLY
- RIGHT-ANGLE ADAPTER FOR INSTALLATIONS WITH LITTLE OVERHEAD SPACE – VH10, VC70, VC80, VC80x





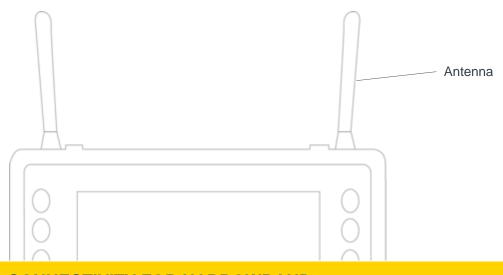




HERE'S A LIST OF ANTENNAS AND CONNECTIVITY FOR YOU TO CHOOSE FROM

ALL VCS	ANTENNAS & CONNECTIVITY FOR WIFI
I IL	ANTENNA ID: 20667-002 Whip antenna (stubby), 802.11 b/g - dipole 2 dBi reverse polarity SMA connector Antenna, dual band, 802.11 a/b/g/n, 2 dBi, RPSMA connector, magnetic mount, 2.9m, WiFi
8+	ANTENNA ID: AN2010 Antenna, dual band, 802.11 a/b/g/n, 2 dBi, RPSMA connector, magnetic mount, 2.9m, WiFi
L	ANTENNA ID: AN2020 Antenna, 2.4 GHz, 802.11 b/g, 5 dBi, RPSMA connector, magnetic mount, 2.9m
	ANTENNA ID: AN2030 Whip antenna (stubby), dual band, 802.11 a/b/g/n, 2.4GHz 2dBi, 5GHz 3.7 dBi, RPSMA connector, WiFi
VC70	ADAPTERS FOR VC70 TO ATTACH EXTERNAL WIFI ANTENNAS WITH RPSMA CONNECTOR
and the	ADAPTER ID: RPSMA-RTRPSMA-05R ANTENNA ADAPTER RPSMA - RTRPSMA, 5-PACK, Required for the VC70 WiFi Antennas
No. of Control of Control	ADAPTER ID: RPSMA-RTRPSMA-10R ANTENNA ADAPTER RPSMA - RTRPSMA, 10-PACK, Required for the VC70 WiFi Antennas





VH10

ANTENNAS & CONNECTIVITY FOR NARROWBAND



ANTENNA | ID: 9009801

Antenna, Narrow Band 1/4 wave, 406-512 MHz 6" NB



MOUNT | **ID**: 9009792

Mount, Magnetic, for Narrowband, antenna, SMA, 12' cable

VC80

ANTENNA FOR GPS



ANTENNA | ID: RPSMA-RTRPSMA-05R GNSS antenna, magnetic mount, 2.9 m cable

ALL VCS

RIGHT ANGLE ADAPTER FOR INSTALLATIONS WITH LITTLE SPACE OVERHEAD, ALL VCS



RIGHT ANGLE ADAPTER | ID: AR1000 Right Angle SMA reverse polarity plug-jack Adapter



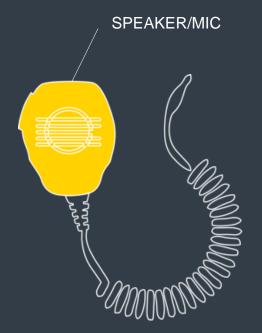
STEP 6: VOICE

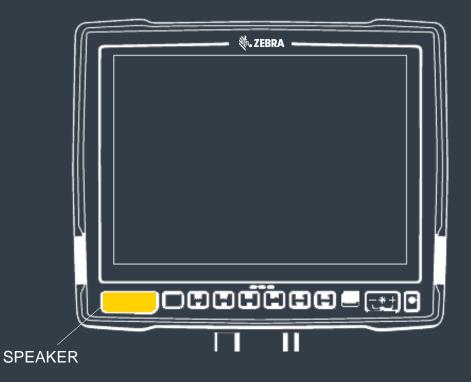


SELECT FROM TURNKEY KITS OR VOICE ACCESSORIES À LA CARTE.

YOUR VOICE OPTIONS —— SLIDE 30

VOICE







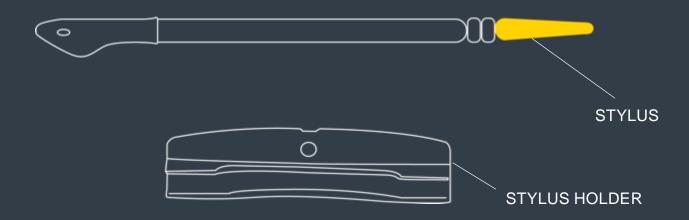
		VH10	VC70	VC80 VC80x
VOIC	E CONTRACTOR OF THE CONTRACTOR			
	MICROPHONE KIT ID: KT-MIC-01R This bundle includes the VC70 External PTT mic, the Motorola HMN1089B Water-resistant Palm Microphone or equivalent and the KT-ACCMNT-VC70-R Accessory Side mount bracket.		•	
3	MICROPHONE ID: HMN1089B Push-To-Talk Hand Microphone, GCAI connector, Water Resistant		•	
	SIDE MOUNT ID: KT-ACCMNT-VC70-R Accessory Side mount bracket		•	
	SPEAKER KIT ID: KT-SPKR-01R This bundle includes the External speaker, the Motorola HSN4039A 13 Watt water-resistant loudspeaker and the 25-159552-01 VC70 external speaker adapter cable.		•	
	SPEAKER ID: HSN4040A External speaker, Motorola HSN4040A 13 Watt water-resistant loudspeaker. Requires 25-159552-01		•	
	INTERFACE CABLE ID: 25-159552-01 Speaker cable adapter, for HSN4040A, VC70. Required to connect the HSN4040A external speaker.		•	
	SPEAKER/MIC ID: M1000 Speaker/Mic with push-to-talk function	•		•



STEP 7: MISCELLANEOUS (#)

DON'T FORGET TO CONSIDER THESE: —— SLIDE 32

- STYLUS
- SCREEN PROTECTOR
- CAN BUS CABLE
- USB TO ETHERNET ADAPTER





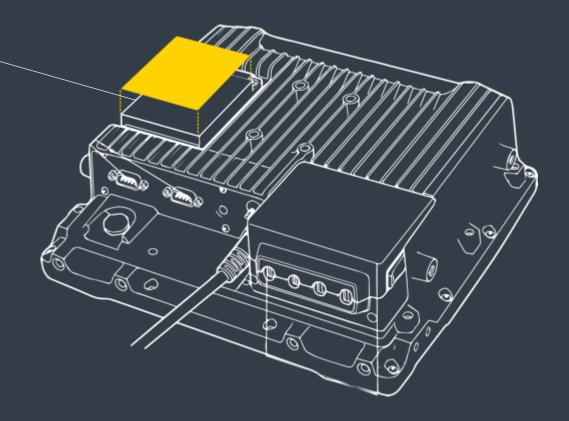
		VH10	VC70	VC80	VC80x
MISCELLANEOUS					H
ID: SL0001 Stylus and Stylus Holder		•	•	•	•
ID: VA6200 Screen Protector Pack of 3		•			
ID: KT-SPRTCT-VC70-05R Screen Protector Pack of 5			•	•	•
ID: CA1300 Screen blanking cable (DB9 to open wires)	•		•	•
ID: CB-000433-01 CAN Bus Cable (RJ45 to Deutsch)				•	
ID: WA4070 USB to Ethernet Adapter		•			•
ID: 25-159547-01 Cable DB15M to DB9M, for COM2			•		
ID: SG-VC70-VISR1-01 VC70 Sun Visor mountable with cut out with	ng.		•		



STEP 8: SERVICE PARTS

STOCK UP ON THESE ESSENTIAL SPARE PARTS: —— SLIDE 34

- TOOL KIT
- KEYPADS
- TOUCH SCREENS
- SPARE BATTERY





	VH10	VC70	VC80 VC80x
SERVICE PARTS			
ID: AL1001 QWERTY Keypad	•		
ID: AL1002 AZERTY Keypad	•		
ID: AL2002 Front with standard touch screen and function keys	•		
ID: AL2002 Front with heated touch screen and function keys	•		
ID: ST2000 Modular Services Kit	•		•
ID: KT-VC80-BTRY1-01 Spare Battery			•
ID: KT-VC80-SCRH1-01 Front with Touch Screen (heated)			•
ID: KT-VC80-SCRN1-01 Front with Touch Screen (non-heated)			•
ID: BTRY-VC70IAB00 Spare Battery		•	
ID: KYBD-QW-VC-01 QWERTY Spare Elastomer for VC USB Keyboard		•	•
ID: KYBD-AZ-VC-01 AZERTY Spare Elastomer for VC USB Keyboard		•	•
ID: SPR-SMA-DC-10 SMA antenna connector dust caps, pack of 10	•		•